Hedge fund petroleum positions Close of business on March 24

JOHN KEMP REUTERS 30 March 2020

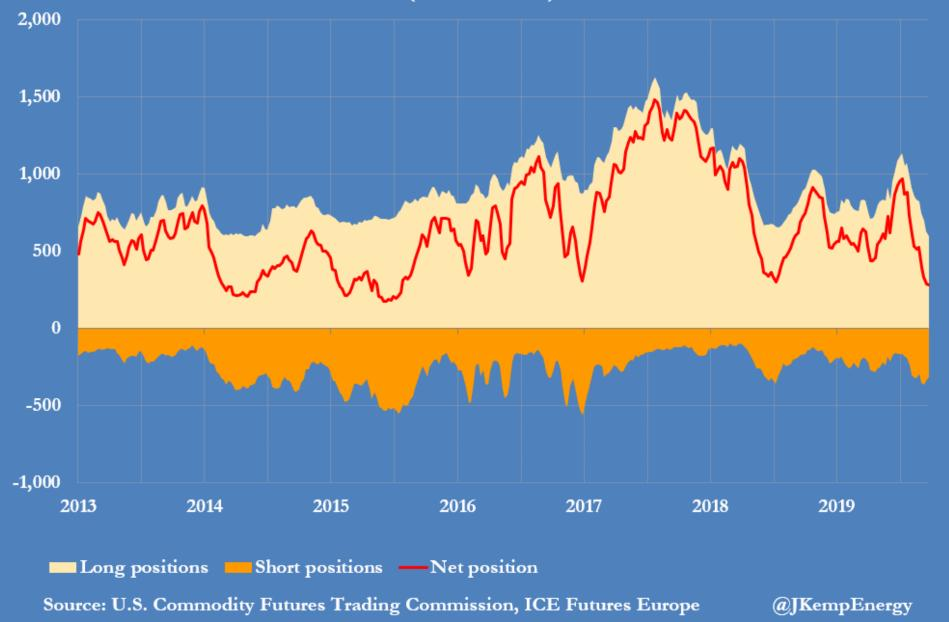
U.S. cash crude price at Cushing storage hub, 1986-2020 2020 U.S.\$ per barrel, month end inflation-adjusted using U.S. core CPI



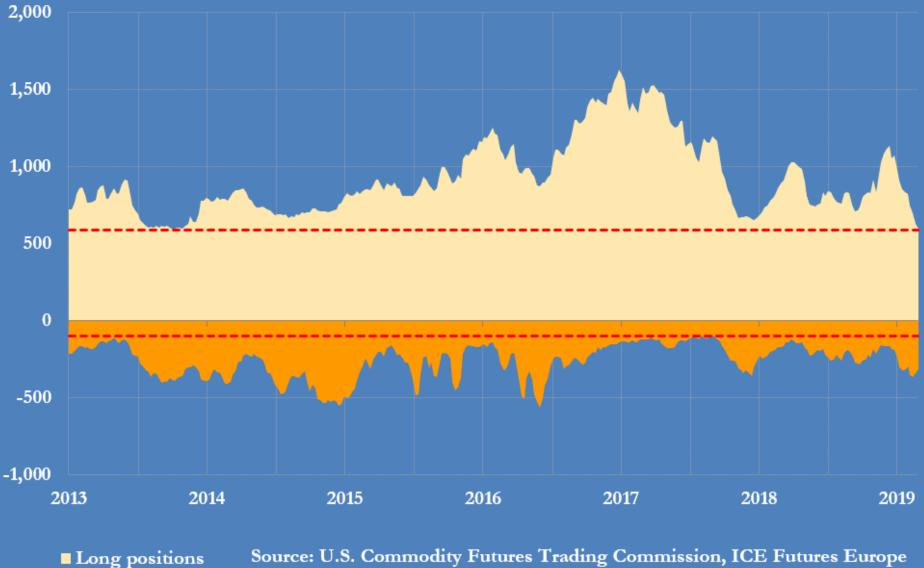
Source: Refinitiv

@JKempEnergy

Money managers' total long and short positions in Brent, WTI, U.S. gasoline, U.S. heating oil and European gasoil (million bbl)

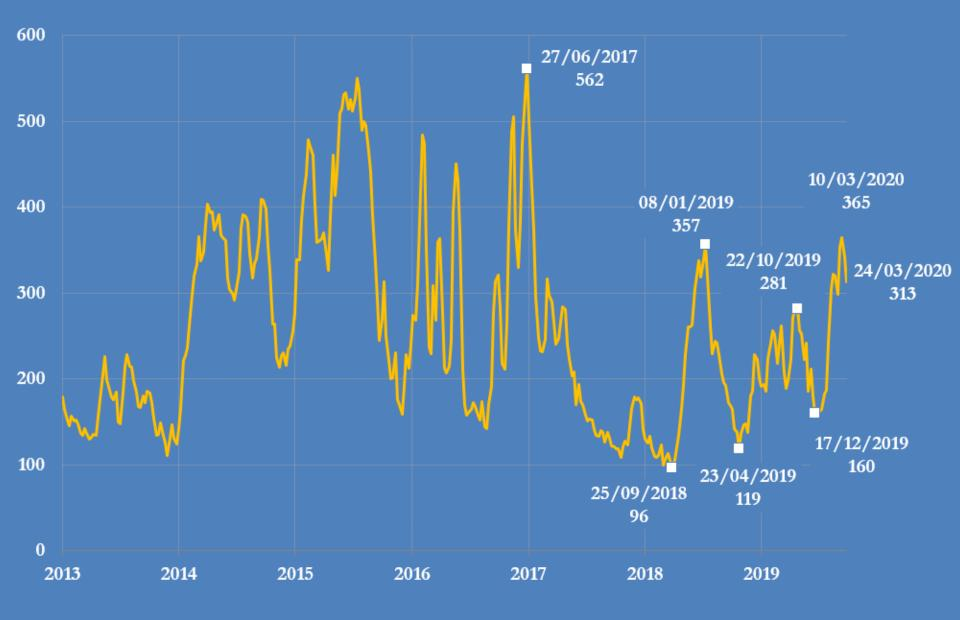


Money managers' total long and short positions in Brent, WTI, U.S. gasoline, U.S. heating oil and European gasoil (million bbl) (structural long and short positions shown)



Short positions

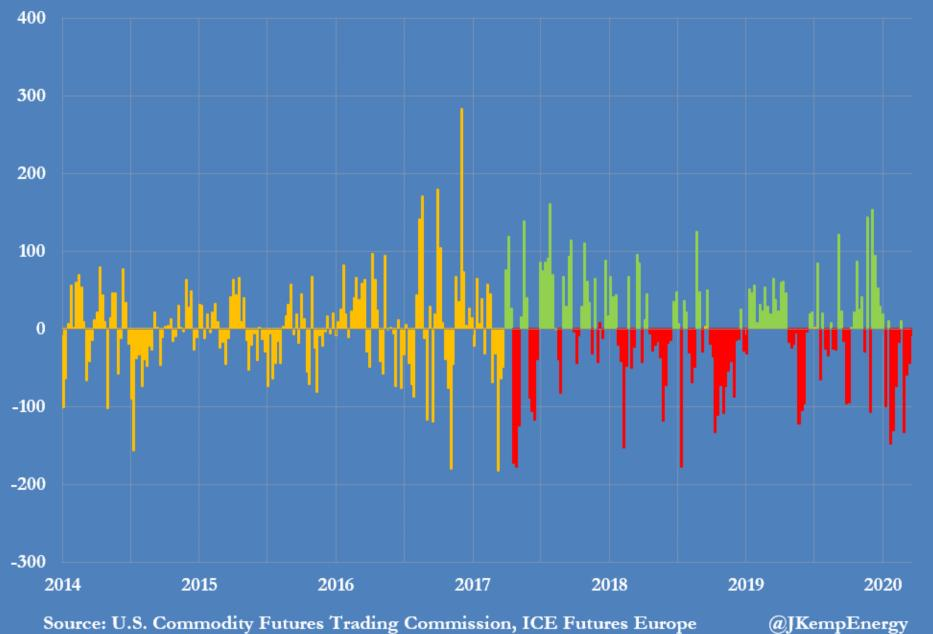
Source: U.S. Commodity Futures Trading Commission, ICE Futures Europ @JKempEnergy Money managers' total short positions in Brent, WTI, U.S. gasoline, U.S. heating oil and European gasoil (million bbl)



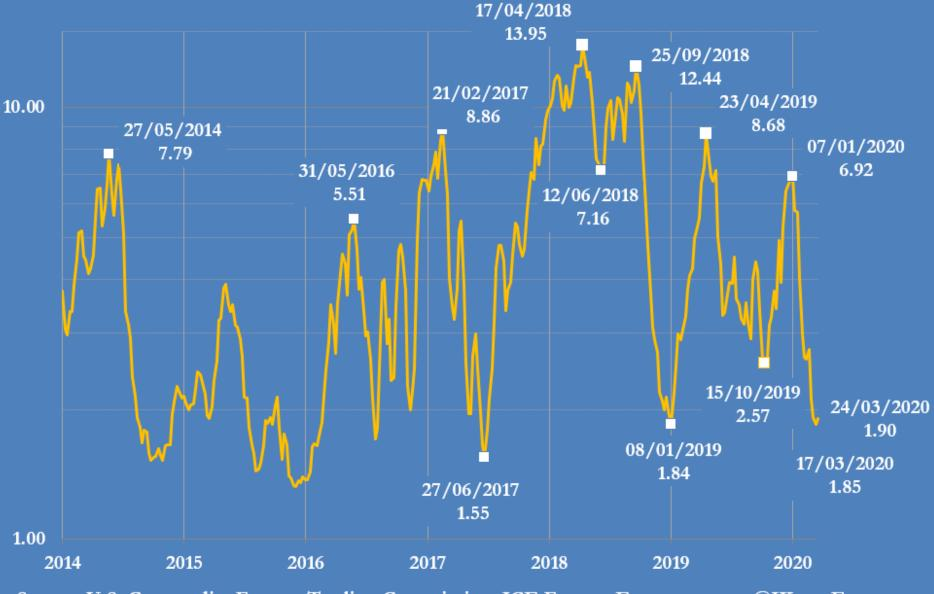
Source: U.S. Commodity Futures Trading Commission, ICE Futures Europe

@JKempEnergy

Money managers' weekly net position change in Brent, WTI, U.S. gasoline, U.S. heating oil and Euro gasoil (million bbl)



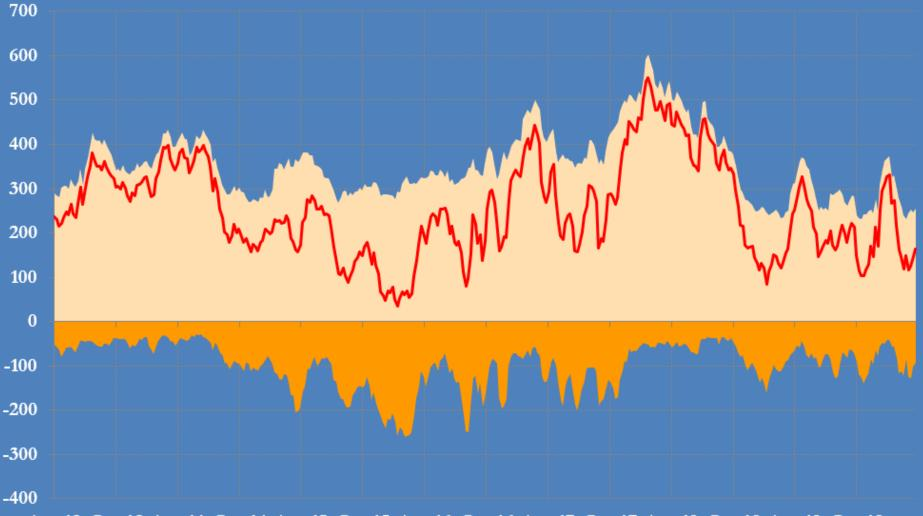
Ratio of money manager long to short positions in petroleum (Brent+WTI+gasoline+heating oil+ gasoil) (*log-scale*)



Source: U.S. Commodity Futures Trading Commission, ICE Futures Europe

@JKempEnergy

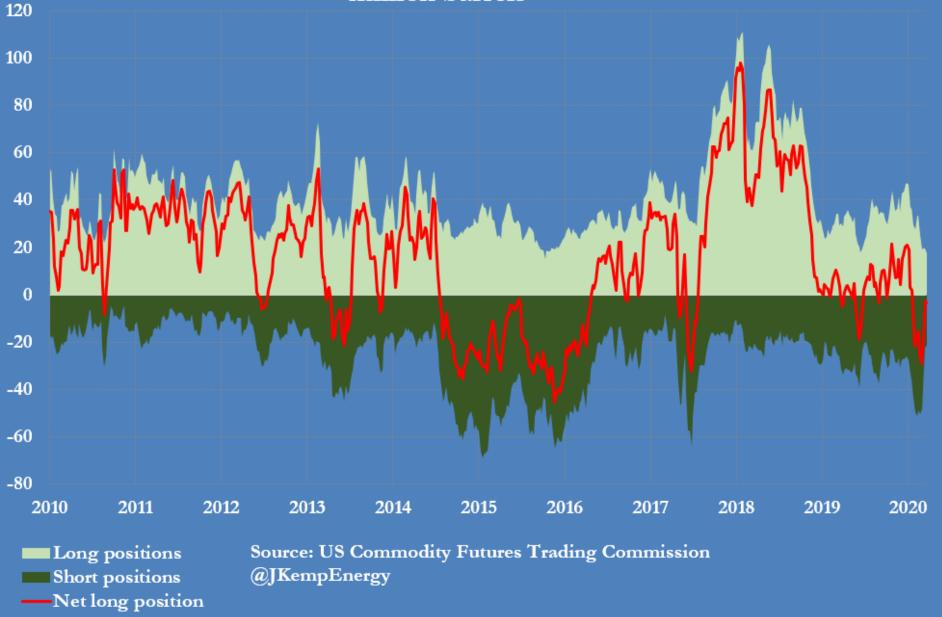
Money managers' long and short positions in WTI futures and options contracts (million barrels) (NYMEX WTI and ICE WTI)



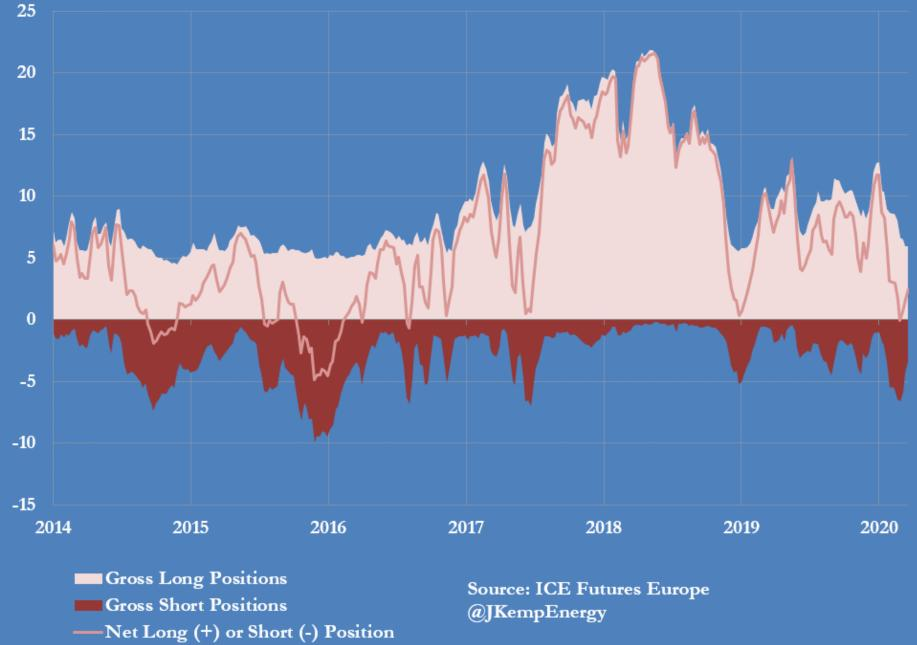
Apr 13 Oct 13 Apr 14 Oct 14 Apr 15 Oct 15 Apr 16 Oct 16 Apr 17 Oct 17 Apr 18 Oct 18 Apr 19 Oct 19

Gross Long Positions Gross Short Positions Net Long (+) or Short (-) Position

Source: CME Group, ICE Futures Europe @JKempEnergy Money managers' long and short positions in New York heating oil futures and options, NYMEX #2 heating oil, million barrels



Money managers' long and short positions in ICE gasoil futures and options (million tonnes)



Ratio of money managers' long to short positions in crude, gasoline and middle distillates, 2014-2020 Brent, WTI, RBOB, U.S. heating oil and European gasoil, semi-log scale

